

# DESIGN NOTES

## Dual DC/DC Converter with Integrated Schottkys Generates ±40V Outputs and Consumes Only 40μA Quiescent Current

Design Note 359

David Kim

#### Introduction

As portable devices become more sophisticated and require higher display resolution, there is an increased demand for accurate, high voltage bias supply solutions with wide input and output voltage ranges. The traditional methods of using arrays of capacitors to implement a charge pump or a bulky and expensive transformer no longer meet the accuracy and size requirements of today's portable devices.

The LT®3463 is both accurate and compact. It fits both a positive output converter plus a negative output converter into a tiny (3mm×3mm)DFN package, including Schottky diodes and switches capable of 250mA (400mA on the negative channel of the LT3463A).

The LT3463 works in a wide range of applications due to its 2.3V to 15V input voltage range and output capability to  $\pm 40$ V. Each converter is designed to operate with a quiescent current of only  $20\mu\text{A}$ , which drops to less than  $1\mu\text{A}$  in shutdown, making the LT3463 solution ideal for battery-powered portable applications.

#### V<sub>OUT1</sub> R2 9mA 1M C2 0.47μF $V_{IN}$ SW1 V<sub>OUT1</sub> R1 10 66.5k SHDN1 FB1 LT3463 VREF **Š**R3 SHDN2 FB2 61.9k GND SW2 D2 11 R4 \_ L2 0.1uF 10μΗ V<sub>OUT2</sub> -20V D1: DIODES, INC. B0540W L1, L2: MURATA LQH32CN100K53

Figure 1. Dual Output ±20V Converter

#### **Dual Output ±20V Converter**

Figure 1 shows a  $\pm 20$ V LCD bias voltage supply using the LT3463. This circuit generates both positive and negative 20V outputs from a Li-Ion battery. Low profile inductors and capacitors keep the circuit under 9mm  $\times$  9.5mm  $\times$  1.2mm, making this circuit ideal for small wireless devices such as cellular phones or DSCs.

This design can produce  $\pm 20V$  at 9mA from a 2.7V input and up to 20mA from a 5V input. The efficiency shown in Figure 2 exceeds 70% over a wide load current range reaching 75% at 20mA. The LT3463's constant off-time architecture allows  $20\mu A$  quiescent current operation for each output, making the LCD bias circuit efficient even at  $100\mu A$  load current. This circuit can accommodate different load voltages as the LCD bias voltage varies for different manufacturers (typically 9V  $\sim$  25V).

(T), LTC and LT are registered trademarks of Linear Technology Corporation. All other trademarks are the property of their respective owners.

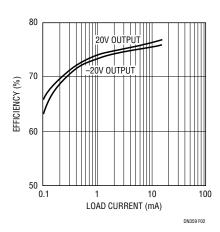


Figure 2. Efficiency of Circuit in Figure 1 at  $V_{IN} = 3.6V$ 

### Dual Output (±40V) Converter

The circuit in Figure 3 demonstrates the impressive input and output voltage range of the LT3463. As shown, the 42V internal switches allow up to ±40V output without a transformer or an array of diodes and capacitors. The output voltages can be easily changed by adjusting the values of R1 and R3. The circuit is designed to operate from a Li-lon battery or two alkaline cells (down to 2.4V).

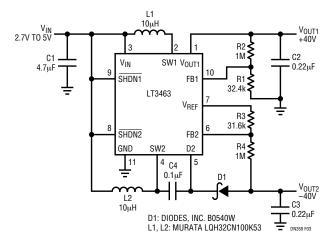


Figure 3. 2.7V to ±40V Dual Output Converter

#### **CCD Sensor Bias Supply**

The circuit in Figure 4 shows a CCD sensor bias supply for a cellular camera phone application. The two outputs, 15V and –8V, are generated from a Li-lon battery input. With a minimum input voltage of 3.3V, the circuit is designed to output 15V at 10mA and –8V at 40mA to accommodate the maximum current consumption of the CCD sensor. The low power consumption of the LT3463 and its small circuit size also make this solution ideal as a general-purpose TFT display bias supply for portable devices. Figure 5 shows the efficiency and power loss data for the circuit.

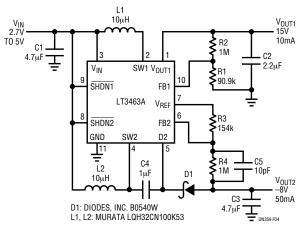


Figure 4. CCD Sensor Bias Supply

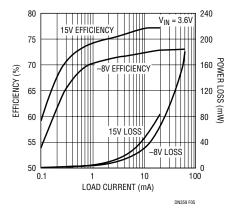


Figure 5. Efficiency and Power Loss for the Circuit in Figure 4

#### Conclusion

The LT3463/LT3463A are ideal solutions for high resolution portable display applications requiring multiple (positive and negative) high output voltages, wide input voltage range, low quiescent current, small circuit size and accurate output regulation.

Data Sheet Download

http://www.linear.com

For applications help, call (408) 432-1900, Ext. 2759

